

45HB, 70HB

HIGH PRESSURE CENTRIFUGAL BOOSTER PUMP



Goulds Water Technology

Residential and Commercial Water

FEATURES

Multi-Stage Design: This configuration provides a steady, quiet and vibration-free operation for years of trouble-free service.

Impellers and Diffusers: Glass filled thermoplastic. Precision molded for high efficiencies.

Bowls: Constructed with 300 series stainless steel. Rabbet lock for positive alignment – no gaskets required.

Mechanical Seal: Carbon/ceramic faces. BUNA elastomers 300 series stainless steel metal parts.

Motor: Close-coupled design. Ball bearings carry all radial/axial thrust loads. Designed for continuous operation. All ratings are within working limits of the motor.

WARNING: This is a booster pump. It has no lift capability. DO NOT RUN DRY. DO NOT DEADHEAD.

APPLICATIONS

Wide variety of industrial, commercial and agricultural uses, especially:

- High rise buildings
- Multiple dwelling buildings
- Reverse osmosis systems
- High pressure cleaning
- Spraying systems
- Booster service

SPECIFICATIONS

Pump

• Capacities: to 100 GPM

• Heads: to 760 feet.

Pipe connections: Suction 2" NPT, Discharge 2" NPT.

• Temperature: 160°F (71°C) maximum.

• Inlet pressure: 100 PSI maximum.

• Rotation: right hand, i.e., clockwise when viewed from motor end.

Motor

• Open drip-proof or TEFC enclosure 60 Hz, 3500 RPM. Threaded shaft extension.

• Single phase: 3 HP 115/208-230 V

5 HP 208–230 V 7½ HP 208–230 V.

• Three phase: 3-10 HP 208-230/460 V.

Residential and Commercial Water

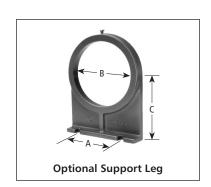
MODELS

Order No.	HP	No. of Stages	Phase	Enclosure	Frame	W.E.L.	Weight (lbs.)	
45HB13012	3	3	1	ODP	182	111/2	88	
45HB23012	3	2	1	TEFC	184	10³/ ₈	101	
45HB13035	3	3	3	ODP	145	111/2	59	
45HB23035	3	2	3	TEFC	182	103/8	83	
45HB15013	5	5	1	ODP	184	131/8	100	
45HB25013	5	4	1	TEFC	213	123/4	147	
45HB15035	5	5	3	ODP	182	131/8	80	
45HB25035	5	4	3	TEFC	184	123/4	99	
45HB17513	71/2	7	1	ODP	213	161/4	169	
45HB17535	71/2	7	3	ODP	184	161/4	103	
45HB27535	71/2	6	3	TEFC	213	151/8	150	
45HB11135 ①	10	10	3	ODP	213	211/2	155	
45HB21135	10	8	3	TEFC	215	171/2	190	
70HB13012	3	2	1	ODP	182	103/8	86	
70HB23012	3	2	1	TEFC	184	10³⁄ ₈	99	
70HB13035	3	2	3	ODP	145	103/8	57	
70HB23035	3	2	3	TEFC	182	103/8	81	
70HB15013	5	4	1	ODP	184	123/4	98	
70HB25013	5	3	1	TEFC	213	111/2	145	
70HB15035	5	4	3	ODP	182	123/4	78	
70HB25035	5	3	3	TEFC	184	111/2	97	
70HB17513	71/2	6	1	ODP	213	151/8	170	
70HB17535	71/2	6	3	ODP	184	151/8	101	
70HB27535	71/2	5	3	TEFC	213	131/8	148	
70HB11135 ①	10	9	3	ODP	213	201/4	153	
70HB21135	10	7	3	TEFC	215	171/2	188	

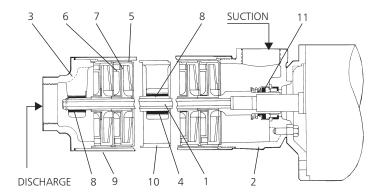
OPTIONAL SUPPORT LEG – dimensions (in inches)

Model	Frame	Α	В	С
AM200	182/184	41/8	5%	41/2
AM201	213/215	41/8	53/8	51/4

NOTE: Support leg is not required for 145 frame motors.



COMPONENTS

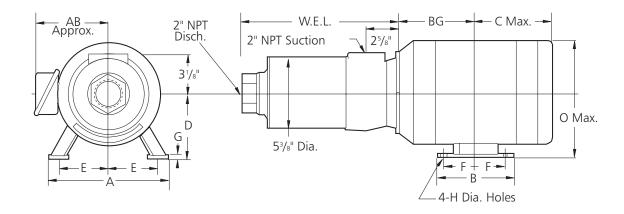


Item No.	Description	Material
1	Hex shaft and coupling	300 series stainless steel
2	Suction housing	Brass (ASTM B584)
3	Discharge head	Brass (ASTM B584)
4	Shaft sleeve	300 series stainless steel
5	Bowl	300 series stainless steel
6	Diffuser	Glass-filled thermoplastic
7	Impeller	Glass-filled thermoplastic
8	Marine bearing	BUNA
9	Casing	300 series stainless steel
10 ①	Intermediate bearing spider	Brass (ASTM B584) – only on 9 and 10 stage units
11	Mechanical seal	Carbon/ceramic faces, BUNA elastomers, 300 series stainless steel metal parts.

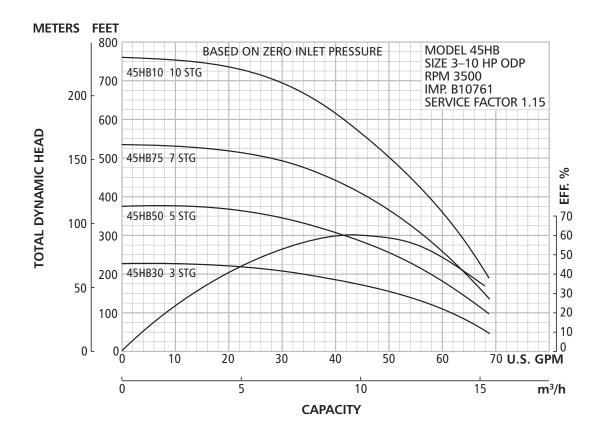
DIMENSIONS – determined by motor (in inches)

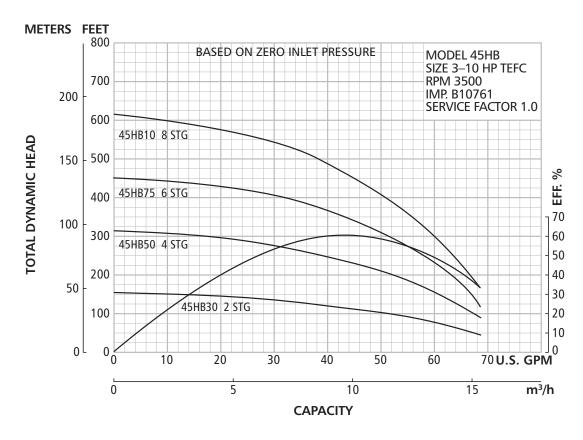
Frame	Α	AB	В	BG	С	D	E	F	G	Н	0
145	61/2	51/4	5 ¹⁵ / ₁₆	47/8	6	31/2	23/4	2	5/32	11/32	65//8
182/184	81/2	6	61/2	53/4	9%16	41/2	33/4	21/4	5/32	13/32	81/2
²¹³ / ₂₁₅	91/2	73/8	8	71/4	97/16	51/4	41/4	23/4	7/32	13/32	103/16

(All dimensions are in inches. Do not use for construction purposes.)

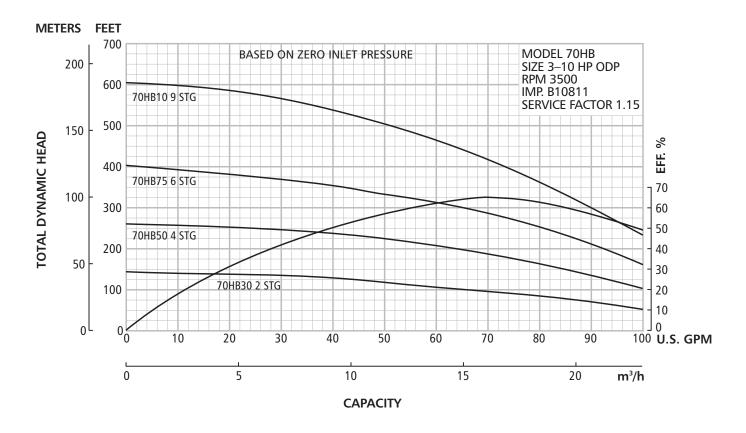


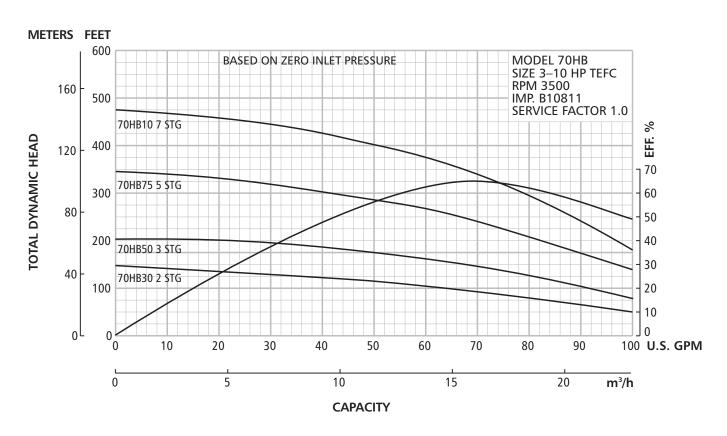
45HB CLOSE-COUPLED MULTI-STAGE PUMP CURVES





70HB CLOSE-COUPLED MULTI-STAGE PUMP CURVES





Xylem |'zīləm|

- 1) The tissue in plants that brings water upward from the roots;
- 2) a leading global water technology company.

We're 12,000 people unified in a common purpose: creating innovative solutions to meet our world's water needs. Developing new technologies that will improve the way water is used, conserved, and re-used in the future is central to our work. We move, treat, analyze, and return water to the environment, and we help people use water efficiently, in their homes, buildings, factories and farms. In more than 150 countries, we have strong, long-standing relationships with customers who know us for our powerful combination of leading product brands and applications expertise, backed by a legacy of innovation.

For more information on how Xylem can help you, go to www.xyleminc.com



Xylem, Inc. 2881 East Bayard Street Ext., Suite A Seneca Falls, NY 13148 Phone: (800) 453-6777

Phone: (800) 453-6777 Fax: (888) 322-5877

www.xyleminc.com/brands/gouldswatertechnology

Goulds is a registered trademark of Goulds Pumps, Inc. and is used under license.

© 2012 Xylem Inc. B45-70HB February 2012